

UBAM - EM RESPONSIBLE SOVEREIGN BOND

Monthly Institutional Factsheet | | 27.03.2024

Marketing Communication for Professional Investors in Switzerland or Professional Investors as defined by the relevant laws, Fund classification under the Sustainable Financial Disclosure Regulation (SFDR): Article 8

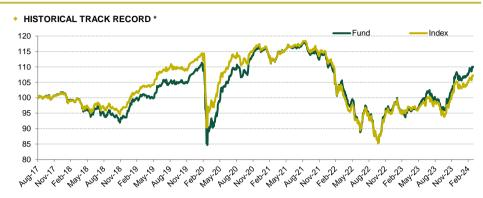
PERFORMANCE & KEY METRICS

PERFORMANCE				
	Fund ¹	Index ²		
March 2024	2.29%	2.00%		
YTD	1.83%	1.95%		
1Y	14.88%	11.18%		
3Y	-1.58%	-4.21%		
5Y	9.10%	3.52%		
10Y	-	-		
Since inception*	10.03%	7.25%		
2023	13.03%	11.09%		
2022	-16.36%	-17.78%		
2021	-1 67%	-1 69%		

^{*}Inception date : 31.08.2017

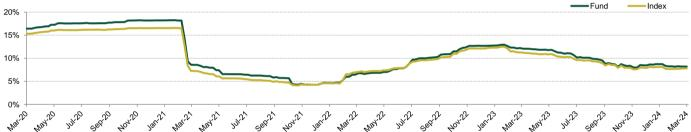
Past performance is not a guide to current or future results. See the disclaimer at the end of this document.

ISIN: LU1668154799 (IC - Share USD) NAV: 110.03 USD



* rebased at 100

1 YEAR-ROLLING VOLATILITY



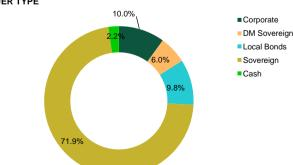
KEY METRICS

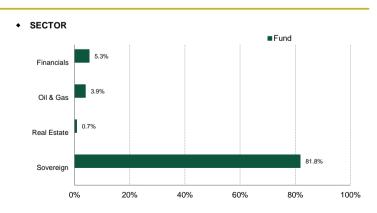
	Fund ¹	Index ²
Annualised Volatility** (%)	11.02	10.24
Annualised Tracking Error** (%)	2.40	
Sharpe Ratio** (%)	-0.04	-0.15
Yield to Worst (%)	8.79	6.64
Running Yield (%)	7.89	
Active Share	94.75	

	runa ·	inaex -
Modified Duration	7.23	6.95
Average Coupon (%)	7.16	5.19
Average Rating	BB-	BB+
Average Life, in year	12.14	11.63
Number of EM issuers	28	128
AUM (USD Mn)	41.73	-

PORTFOLIO BREAKDOWNS

ISSUER TYPE





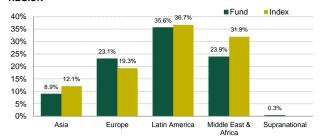
^{**}Statistics computed over the last 5 years

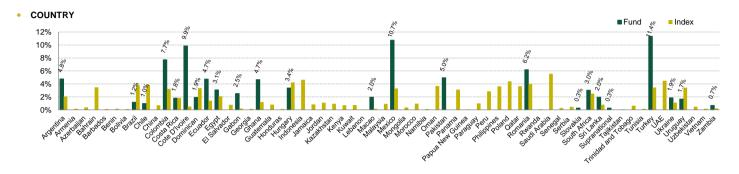
Source: UBP; data as at 27.03.2024

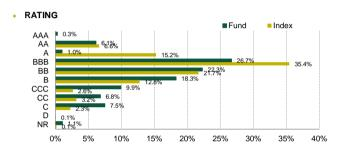
¹ Based on UBAM - EM Responsible Sovereign Bond IC-Share net of fees, USD, ISIN: LU1668154799

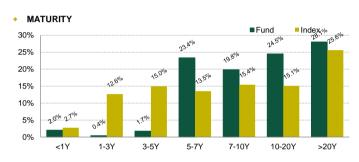
² The index is the JPM ESG EMBI Global Diversified from 01.03.2024, provided for information purposes only.(Prior:JP Morgan EMBI Global Diversified). The performance presented includes the past performance of this former index from 31.08.2017 until 29.02.2024. The investment objective does not aim to replicate the index.

REGION









Source: UBP; data as at 27.03.2024

Issuer Type and credit rating breakdowns are based on the full portfolio holdings. Sector, Region, Country and Maturity breakdowns are based on EM holdings only. The index is the JPM ESG EMBI Global Diversified, provided for information purposes only. The investment objective does not aim to replicate the index.

TOP 10 HOLDINGS*

Name	Weight (%)	Coupon (%)	Currency	Maturity	Rating	Country	Sector
TURKEY (REPUBLIC OF)	6.62	9.13	USD	13/07/2030	В	Turkey	Sovereign
ROMANIA (REPUBLIC OF) MTN RegS	6.21	7.63	USD	17/01/2053	BBB-	Romania	Sovereign
COTE D IVOIRE (REPUBLIC OF) RegS	5.96	8.25	USD	30/01/2037	BB-	Cote D'Ivoire	Sovereign
ARGENTINA REPUBLIC OF GOVERNMENT	4.79	1.50	USD	09/07/2035	CC	Argentina	Sovereign
ECUADOR REPUBLIC OF (GOVERNMENT) RegS	4.74	6.00	USD	31/07/2030	CCC	Ecuador	Sovereign
BBVA MEXICO SA INSTITUCION DE BANC RegS	4.00	8.45	USD	29/06/2038	BBB-	Mexico	Financials
MEXICO (UNITED MEXICAN STATES) (GO	3.94	4.88	USD	19/05/2033	BBB	Mexico	Sovereign
ECOPETROL SA	3.93	8.38	USD	19/01/2036	BB+	Colombia	Oil & Gas
COTE D IVOIRE (REPUBLIC OF) RegS	3.91	6.63	EUR	22/03/2048	BB-	Cote D'Ivoire	Sovereign
PAKISTAN (ISLAMIC REPUBLIC OF) MTN RegS	3.05	7.38	USD	08/04/2031	CCC	Pakistan	Sovereign
· · · · · · · · · · · · · · · · · · ·							
Total	47.15						

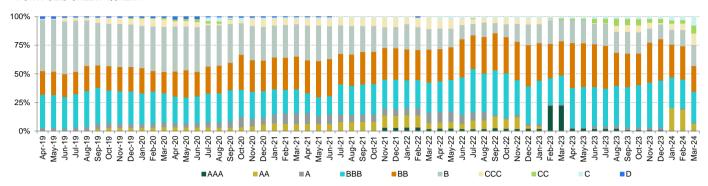
Source: UBP; data as at 27.03.2024

*Top 10 holdings are based on EM Holdings only.

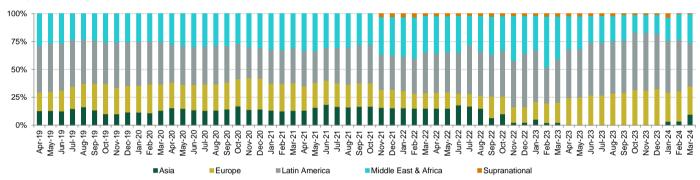
PORTFOLIO DATA

	Mar-24	Feb-24	Jan-24	Dec-23	Nov-23	Oct-23	Sep-23
Top 10 EM holdings weight	47.1%	43.4%	43.1%	46.7%	45.9%	44.1%	38.8%
Number of holdings	45	39	35	38	39	40	41
Yield to Worst	8.8%	8.3%	8.3%	7.3%	9.6%	10.3%	9.5%
Average Rating	BB-	BB+	BBB-	BB+	BB+	BB	BB+

PORTFOLIO CREDIT QUALITY



REGIONAL ALLOCATION



Source: UBP; data as at 27.03.2024

ESG SECTION

	Fund	Index*
ESG Quality Score	4.1	3.8
Environmental	5.4	4.9
Social	5.3	5.4
Governance	5.2	5.2
ESG Rating	ВВ	ВВ

Source: @2024 MSCI ESG Research LLC – Reproduced by permission; data as at 27.03.2024 ESG Quality Score /10

	Fund	Index*
Weight Average Carbon Intensity**	175.1	1035.7
Weighted Average Carbon Intensity Coverage	9.5%	10.1%
Weight Average GHG Intensity***	670.1	752.3
Weighted Average GHG Intensity Coverage	87.6%	76.9%

Source: @2024 MSCI ESG Research LLC - Reproduced by permission; data as at 27.03.2024

Although UBP SA's information providers, including without limitation, MSCI ESG Research LLC and its affiliates (the "ESG Parties"), obtain information from sources they consider reliable, none of the ESG Parties warrants or guarantees the originality, accuracy and/or completeness of any data herein. None of the ESG Parties makes any express or implied warranties of any kind, and the ESG Parties hereby expressly disclaim all warranties of merchantability and fitness for a particular purpose, with respect to any data herein. None of the ESG Parties shall have any liability for any errors or omissions in connection with any data herein. Further, without limiting any of the foregoing, in no event shall any of the ESG Parties have any liability for any direct, indirect, special, punitive, consequential or any other damages (including lost profits) even if notified of the possibility of such damages.

^{*}The index is the JPM EMBI Global Diversified, provided for information purposes only. The investment objective does not aim to replicate the index.

^{*(}tons CO2e/\$M Sales) - Corporate issuers

^{**(}tons CO2e/\$M GDP) - Sovereign issuers

ESG Rating

The ESG Rating is derived from ESG Quality Score. The score is mapped to a seven-letter scale: best (AAA) to worst (CCC). The ESG Quality Score is mapped to a Letter Rating as follows: [8.6,10] -> AAA; [7.1, 8.6] -> AA; [5.7, 7.1] -> A; [4.3, 5.7] -> BBB; [2.9, 4.3] -> BB; [1.4, 2.9] -> B, [0; 1.4] -> CCC.

ESG Quality Score

The ESG Quality Score represents either the ESG Ratings Final Industry-Adjusted Score or Government Adjusted ESG Score of the issuer. ESG Ratings indicate how well an issuer manages its most material ESG risks relative to sector peers. Government Ratings indicates overall environmental, social, and governance (ESG) performance of a region. While the three underlying scores (Environmental, Social, Social

Environmental Score

The ESG Environmental Score represents either the Intangible Value Assessment (IVA) Environmental Pillar Score or Government Rating Environmental Pillar Score of the issuer. The score indicates how well an issuer manages its environmental issues. Score ranges from 0-10. The Environmental Pillar Score represents the weighted average of all Key Issues that fall under the Environment Pillar.

Social Score

The ESG Social Score represents either the Intangible Value Assessment (IVA) Social Pillar Score or Government Rating Social Pillar Score of the issuer. The score indicates how well an issuer manages its social issues. Score ranges from 0-10. The Social Pillar Score represents the weighted average of all Key Issues that fall under the Social Pillar.

Governance Score

The ESG Governance Score represents either the Intangible Value Assessment (IVA) Governance Pillar Score or Government Rating Governance Pillar Score of the issuer. The score indicates how well an issuer manages its governance issues. Score ranges from 0-10. The Governance Pillar Score represents the weighted average of all Key Issues that fall under the Governance Pillar.

Name	UBAM - EM Responsible Sovereign Bond	Applicable Management fee ¹	AC USD: 1.30% IC USD: 0.40% UC USD: 0.65%
Legal form	Sub-fund of UBAM, Luxembourg Domiciled SICAV, UCITS	Registered Countries ²	AT, CH, DE, DK, ES, FI, FR, IT, LU, NL, NO, SE, UK, SG,
Base Currency	USD	ISIN	AC USD LU1668152827 IC USD: LU1668154799 UC USD: LU1668156224
Currency Hedged Share Classes	CHF, EUR, GBP, SEK, SGD	Bloomberg Ticker	AC USD UBEMSAU LX
Cut-off time	13:00 (LU time)		IC USD: UEMSIUC LX UC USD: UEMSUUC LX
Inception date	31/08/2017	Investment Manager	Union Bancaire Privée, UBP SA
Minimum Investment	None	Depositary Bank	BNP Paribas S.A. Luxembourg Branch
Liquidity	Daily	Administrator	CACEIS Bank, Luxembourg Branch

¹ Main share classes mentioned. Other share classes are available. I: Institutional share class. U: RDR compliant share class. C: Capitalisation share class

DISCLAIMER

This is a marketing document and is intended for informational and/or marketing purposes only. It is intended to be used only by the person(s) to whom it was delivered. It may not be reproduced (in whole or in part) or delivered, given, sent or in any other way made accessible, to any other person without the prior written approval of Union Bancaire Privées, UBP SA or any entity of the UBP Group (UBP). This document telests the opinion of UBP as of the date of issue. This document is directed only as presentations, presented to the control of the UBP Group (UBP) and the UBP Group (UBP). This document is offered by the relevant laws (all such persons together being referred to as "Relevant Persons"). This document is directed only as Relevant Persons and must not be acted on or relied on by persons who are professoral Clients in Switzerland of Professional Clients in Switzerland or Switzerland

UBP relies on information and data collected from third-party ESG data providers (the "ESG Parties"). Although UBP applies a proven process for selecting ESG Parties, this data may prove to be incorrect or incomplete. UBP's processes and proprietary ESG methodology may not necessarily appropriately capture ESG risks. Indeed, to date, data related to sustainability risks or PAIs are either not available or not yet systematically and fully disclosed by issuers, may be incomplete and may follow variou s differing methodologies. Most of the information on ESG factors is based on historical data that may not reflect the future ESG performance or risks of the investments.

Although UBP's ESG Parties obtain information from sources they consider reliable, none of the ESG Parties warrants or guarantees the originality, accuracy and/or completeness of any data herein. None of the ESG Parties makes any express or implied warranties of merchantability and fitness for a particular purpose, with respect to any data herein. None of the ESG Parties accept any liability for any data herein. Further, without limiting any of the foregoing, in no event shall any of the ESG Parties accept any liability for any direct, indirect,

Any subscriptions not based on the funds' latest prospectuses, KIDs or KIIDs (as appropriate), annual or semi-annual reports or other relevant legal documents (the "Funds' Legal Documents") shall not be acceptable. The KID is also available in the local language of each country where the share class is registered and available on UBP Website: https://www.ubp.com/en/funds.html. The Funds' Legal Documents may be obtained free of charge from Union Bancaire Privée, UBP SA, 96-98 rue du Rhône, PO. Box 1230, 1211 Geneva 1, Switzerland (UBP), from UBP Asset Management (Europe) S.A., 287-296 Loxembourg, Grand Duchy of Luxembourg, and from Union Bancaire Gestion Institutionnelle (France) SAS, 116 avenue des Champs-Elysées, 75008 Paris, France. The English version of the prospectus of the Fund as well as a summary of investor rights a sociated with an investment in the Fund are available on www.ubp.com. The fund's management company may decide to terminate or cause to terminate the arrangements made for the marketing of its collective investment undertakings in accordance with Article 93a of Directive 2009/65/EC. The Swiss representative and paying agent of the foreign funds mentioned herein is UBP. The Funds' Legal Documents may be obtained free of charge from UBP, as indicated above.

This content is being made available in the following countries:

Switzerland: UBP is authorised and regulated in Switzerland by the Swiss Financial Market Supervisory Authority (FINMA). The head office is Union Bancaire Privée, UBP SA, 96-98 rue du Rhône, P.O. Box 1320, 1211 Geneva 1, Switzerland.

United Kingdom: UBP is authorised in the United Kingdom by the Prudential Regulation Authority (PRA) and is subject to regulation by the Financial Conduct Authority (FCA) and limited regulation by the PRA

France: Sales and distribution are carried out by Union Bancaire Gestion Institutionnelle (France) SAS, a management company licensed by the French Autorité des Marchés Financiers, - licence n° AMF GP98041; 116, av. des Champs Elysées I 75008 Paris, France T +33 1 75 77 80 80 Fax +33 1 44 50 16 19 www.ubpamfrance.com

Luxembourg: through UBP Asset Management (Europe) S.A., a Management Company authorised under Chapter 15 of the Law of 17 December 2010 relating to undertakings for collective investment (the "2010 Law") and an Alternative Investment Fund Manager authorised under the Law of 12 July 2013 (the "AIFM Law"), which manages undertakings for collective investment subject to Part I of the 2010 law and other types of funds which quality as alternative investment funds. 287-289, route d/Arion P.O. Box 79 1150 Luxembourg T +352 228 007-1 F +352 228 007-1

Hong Kong: UBP Asset Management Asia Limited (CE No.: AOB278) is licensed with the Securities and Futures Commission to carry on Type 1 — Dealing in Securities, Type 4 — Advising on Securities and Type 9 — Asset Management regulated activities. The document is intended only for Institutional or Corporate Professional Investor and not for public distribution. The contents of this document have not been reviewed by the Securities and Futures Commission in Hong Kong, Investment involves risks. Past performance is not indicative of future performance. Investors should refer to the fund persecutes for further details, including the product relatures and risk factors. The document is intended only for Institutional Professional Investor and for public distribution. The contents of this document and any attachments/links contained in this document are for general information only and are not advice. The information does not take into account your specific investment objectives in a single persecution of the professional advice. You should advice regarding the suitability of an investment product, taking into account your specific investment objectives, financial situation and investment needs and set of the professional advice. You should advice regarding the suitability of an investment product, taking into account your specific investment objectives, financial situation and investment needs the fore making an investment. The contents of this document and any attachments/links contained in this document have been prepared in good faith. UBP Asset Management Asia Limited (UBP AM Asia) and all of its affiliates accept no liability for any errors or ormissions. Please note that the information are its publication. UBP AM Asia makes no representation that such information is accurate, reliable or complete. In particular, any information sourced from third-party information.

Singapore: This document is intended only for accredited investors and institutional investors as defined under the Securities and Futur es Act (Cap. 289 of Singapore) ("SFA"). Persons other than accredited investors or institutional investors as defined in the SFA) are not the intended recipients of this document and must not act upon or rely upon any of the information in this document. The financial products or services to which this material relates will only be made available to clients who are accredited investors or institutional investors and any other the SFA. This document has not been registered as a prospectus with the MAS. Accordingly, this document and any other document or material in connection with the offer or sale, or invitation for subscription or purchase, of this product may not be circulated or distributed, nor may the product be offered or sold, or be made the subject of an invitation for subscription or purchase, whether directly or indirectly, to persons in Singapore other than (i) to institutional investors under Section 274 or 304 of the Securities and Futures Act (Cap. 289) of Singapore ("SFA"), (ii) to relevant persons pursuant to a Section 275 (1) or 305(1) or 305(2) of the SFA, or (iii) otherwise pursuant to, and in accordance with the conditions of, any other applicable provision of the SFA. This advertisement has not been reviewed by the Monetary Authority of Singapore

²We remind you that depending on the country, certain share classes may or may not be registered. Please inform yourself about them before any subscription. Subscriptions to shares of the Fund can only be made on the basis of the current Key Investor Information Document (KIID), the full prospectus of the Fund, accompanied by the latest available audited annual report and the latest semi-annual report, if published thereafter and available from the fund's headquarters, the general distributor (Union Bancaire Privée, UBP SA, Geneva), or from the local representative for their country